

ERCOT Market Education



Resources and Real-Time Operations





Greetings and Introductions

ercot 🦻

Format	Title
WBT	Resources in ERCOT
	Resource Responsibilities in ERCOT

Format	Title	Торіс
ILT	Resources and Day-Ahead Operations	Resource Constraints in the Day-Ahead Market
		Resource Commitment in the Day-Ahead Market
		Resource Commitment after the Day-Ahead Market
	Resources and Real-Time Operations	Resource Dispatch in Real-Time
		Resource Reserve Deployment in Real-Time
		Resources and their Financial Impacts



WebEx Tips

- Windows
- Buttons
- **Attendance**
- **Questions / Chat**







PROTOCOL DISCLAIMER

This presentation provides a general overview of the Texas Nodal Market and is not intended to be a substitute for the ERCOT Protocols, as amended from time to time. If any conflict exists between this presentation and the ERCOT Protocols, the ERCOT Protocols shall control in all respects.

For more information, please visit: http://www.ercot.com/mktrules/nprotocols/

Resource Dispatch in Real-Time 1

2

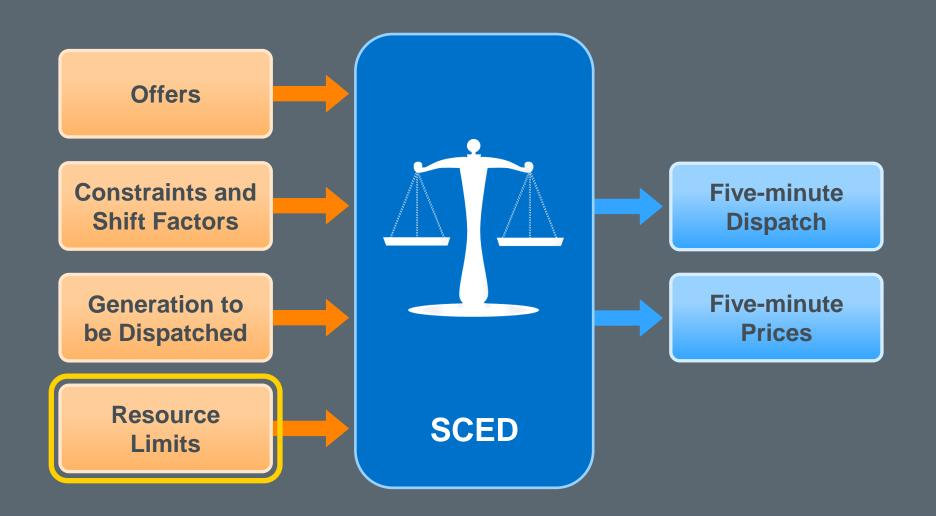


Resource Limits in Real-Time Dispatch

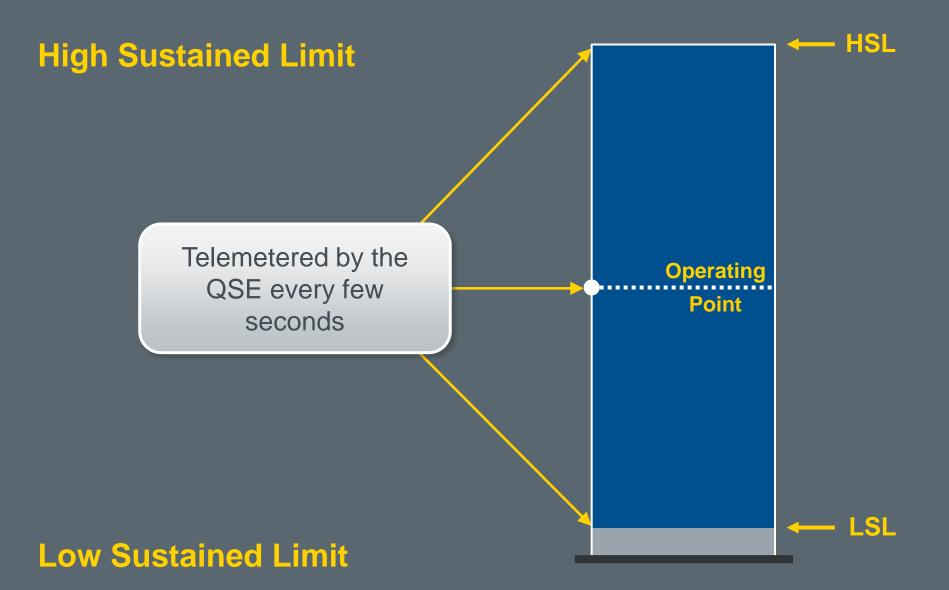
Real-Time Dispatch Process

Security Constrained Economic Dispatch

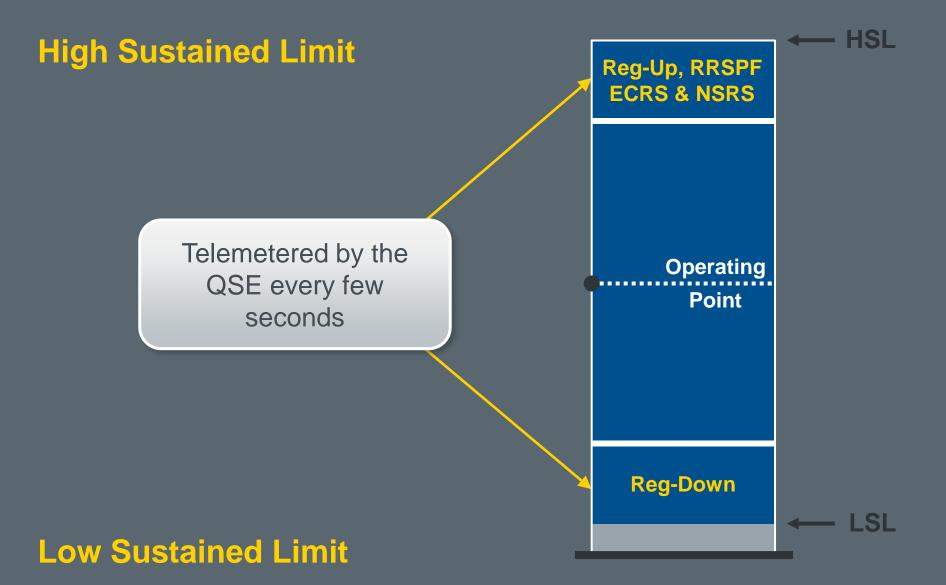










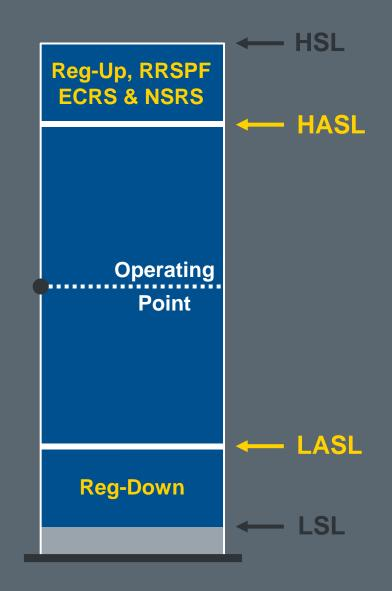


ercot \$

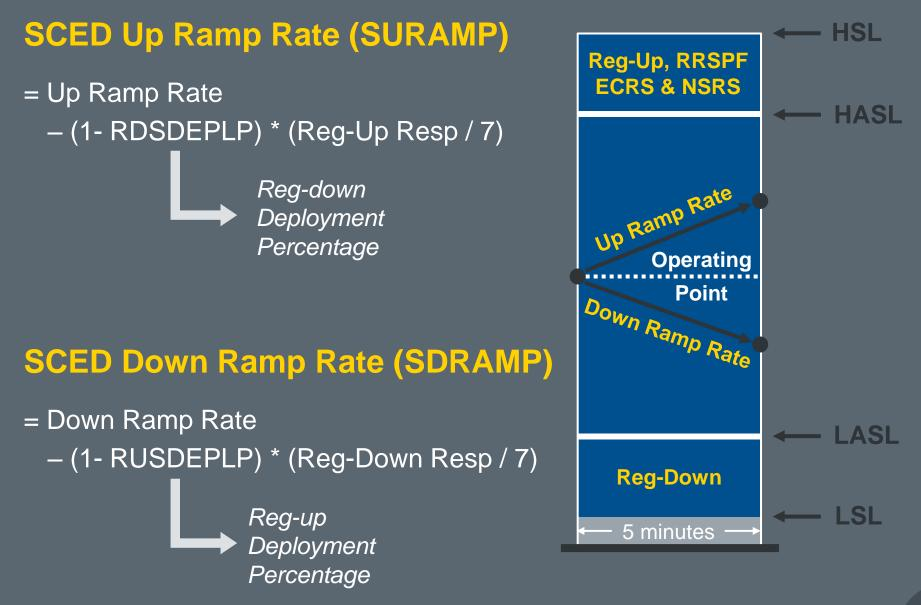
High Ancillary Service Limit

= HSL – Reg-Up Responsibility – RRSPF Schedule – ECRS Schedule – Non-Spin Schedule

Low Ancillary Service Limit = LSL + Reg-Down Responsibility



ercot 5

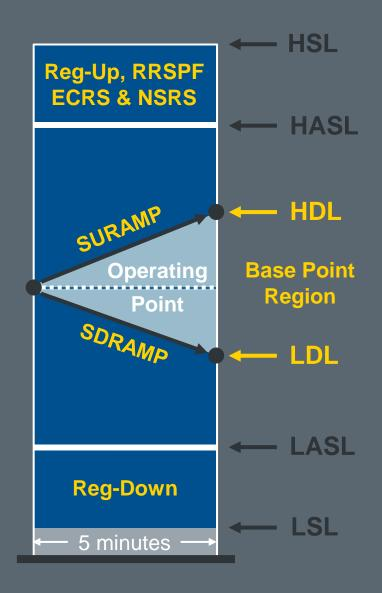


Dispatch Limits for Generation Resources

ercot 5

High Dispatch Limit HDL = Operating Point + (SURAMP * 5)

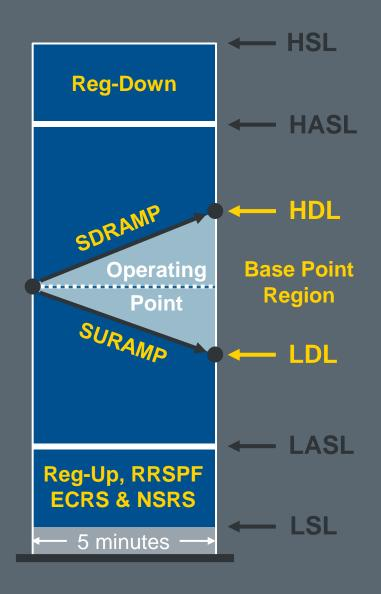
Low Dispatch Limit LDL = Operating Point – (SDRAMP * 5)



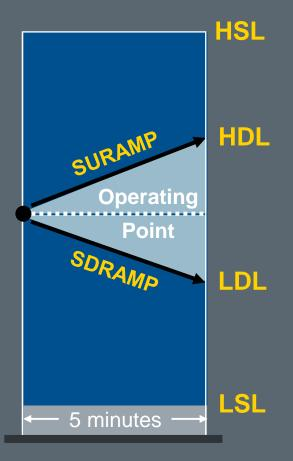
Dispatch Limits for Controllable Load Resources

High Dispatch Limit HDL = Operating Point + (SDRAMP * 5)

Low Dispatch Limit LDL = Operating Point – (SURAMP * 5)



Generator has a current operating point of 150MW

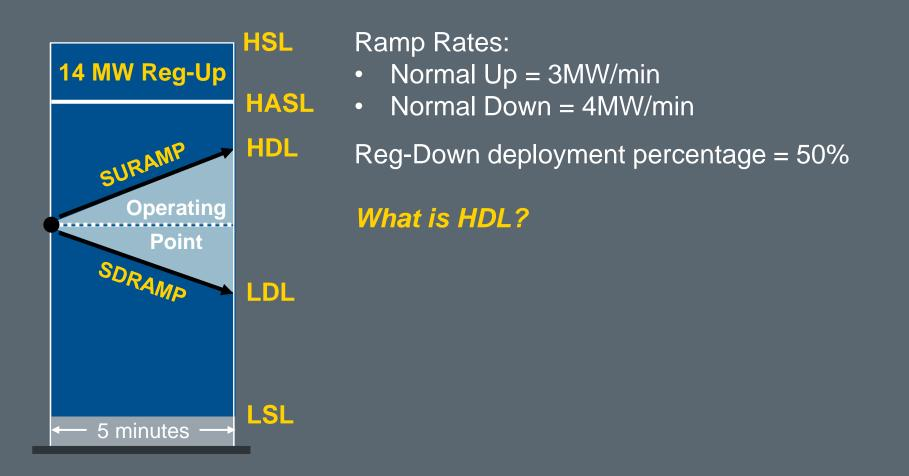


Ramp Rates:

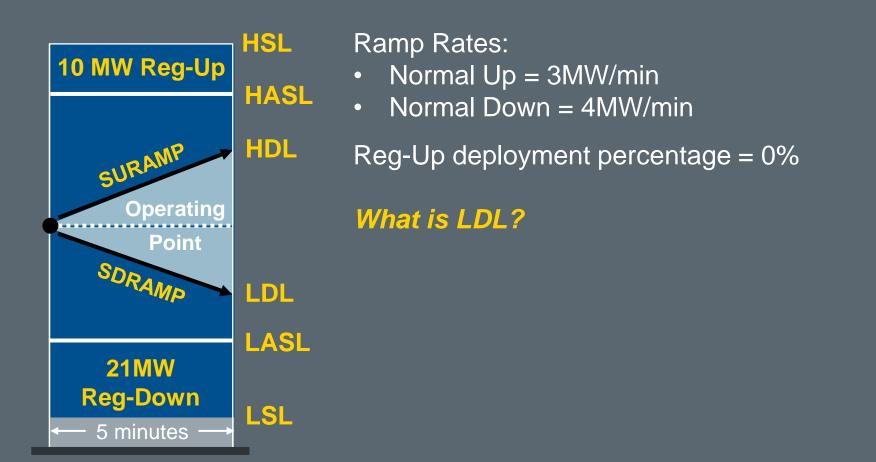
- Normal Up = 3MW/min
- Normal Down = 4MW/min

What are HDL and LDL?

Generator has a current operating point of 150MW



Generator has a current operating point of 150MW



1

2

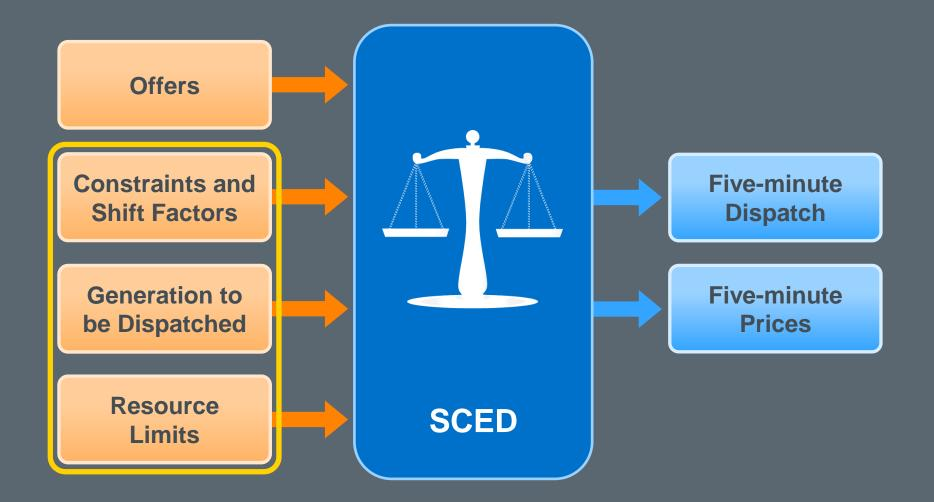


Resource Limits in Real-Time Dispatch

Real-Time Dispatch Process

ercot \$

Economically optimized subject to constraints



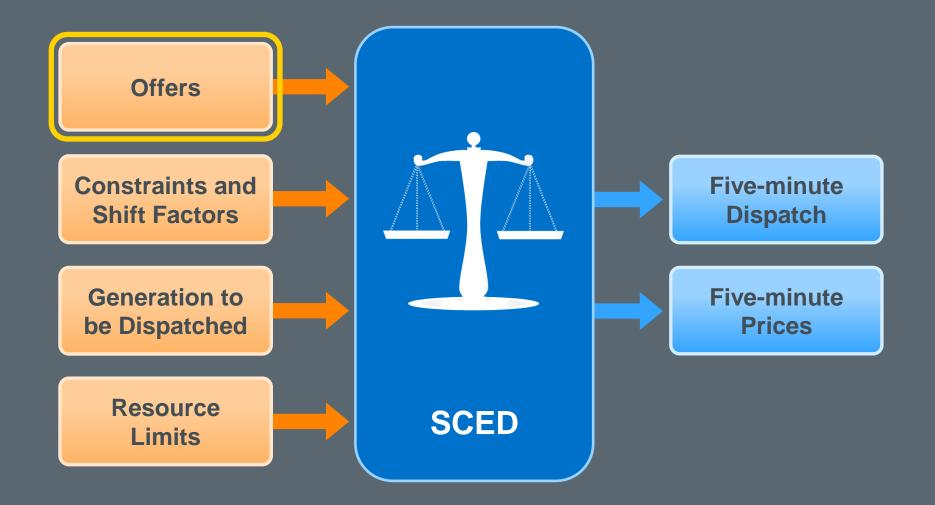
Constraints Enforced by SCED

Туре	Constraints	
Notwork Security	Power Balance Constraint	
Network Security	Transmission Constraint	
Resource	Dispatch Limits	

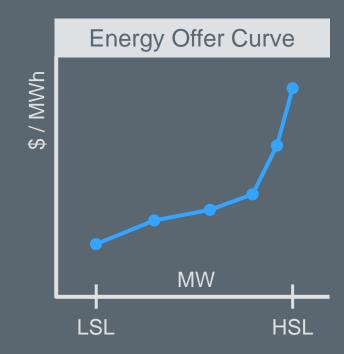


ercot \$

Economically optimized subject to constraints





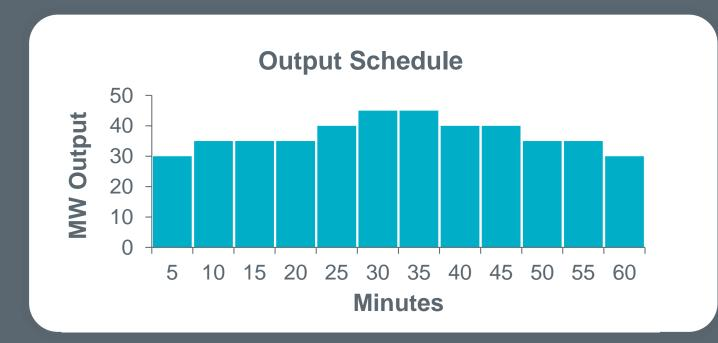


Submitted for:

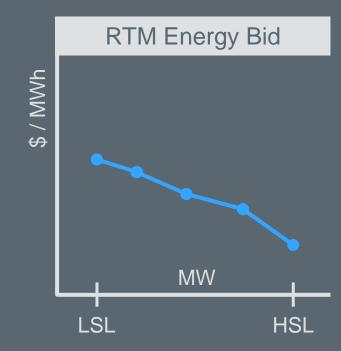
- Online Resource
- Quick Start Generation Resource (QSGR)
- Offline Resource providing Non-Spin



Resource will be a Price Taker





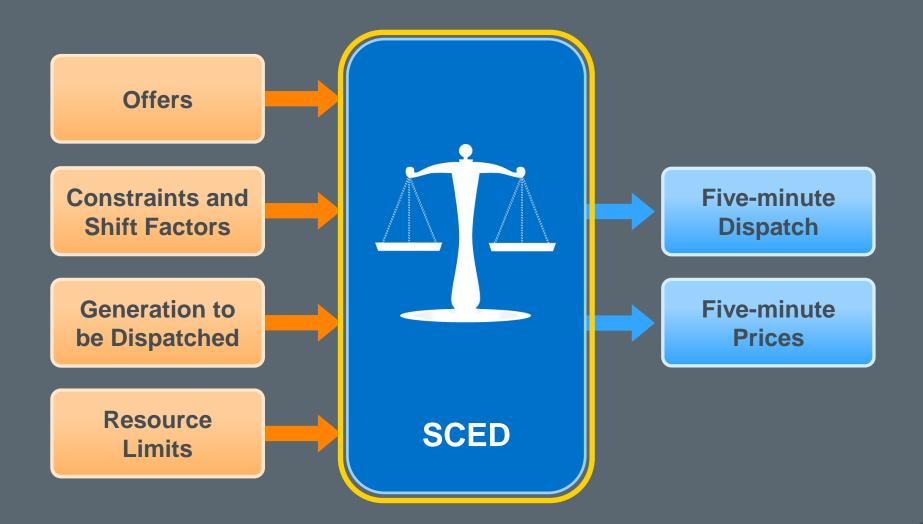


Submitted for:

- Controllable Load Resource
- Aggregate Load Resource
- Energy Storage Resource

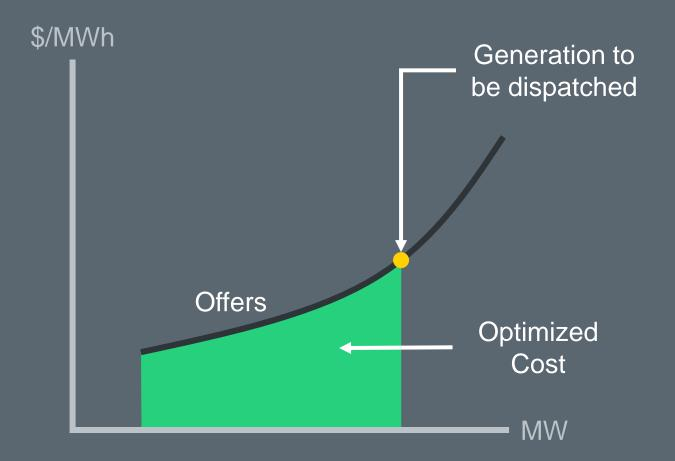
ercot \$

Economically optimized subject to constraints





Minimize Dispatch Costs



SCED Prices



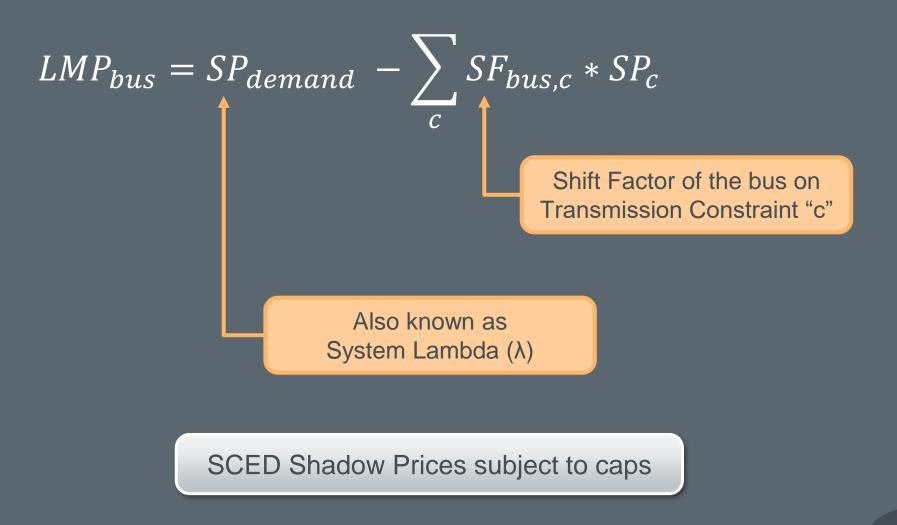
SCED Optimization calculates Shadow Prices

- *SP*_{demand} for the Power Balance Constraint
- *SP_c* for each Transmission Constraint





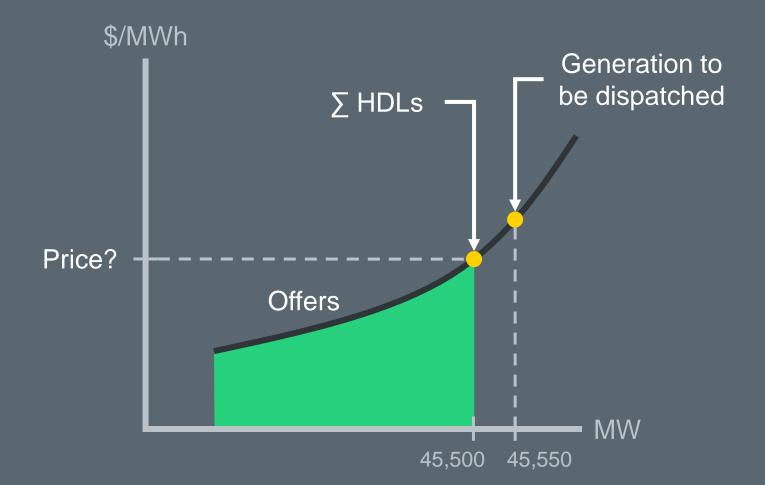
Locational Marginal Prices for Energy







What is SCED going to do?





Sets SP_{demand} when SCED violates Power Balance

Under-Generation

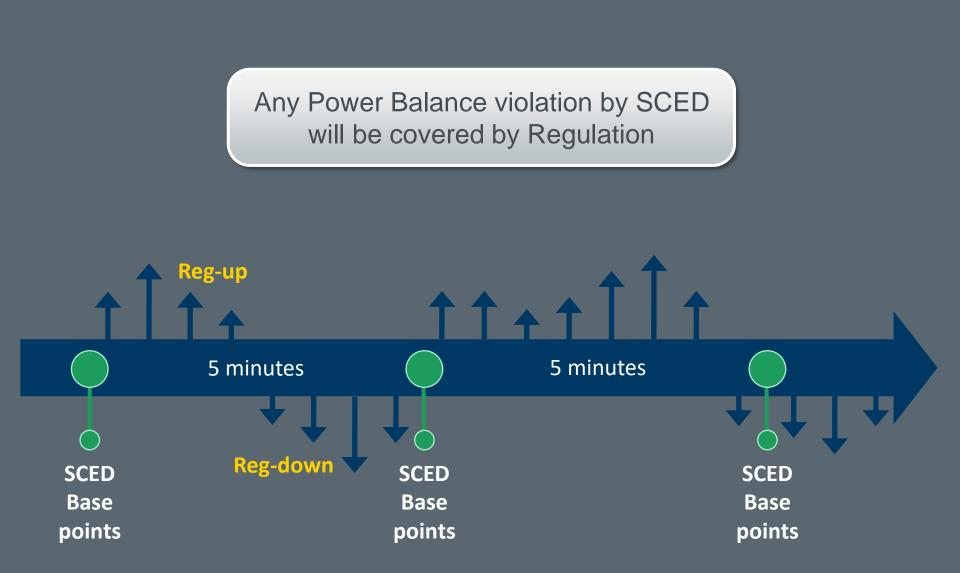
MW Violation	\$/MWh	
$MW \le 5$	250	
$5 < MW \le 10$	300	
$10 < MW \le 20$	400	
$20 < MW \le 30$	500	
$30 < MW \le 40$	1000	
$40 < MW \le 50$	2250	
50 < MW ≤ 100	4500	
MW > 100	5001	

Over-Generation

MW Violation	\$/MWh
MW < 100,000	-250



ercot 5





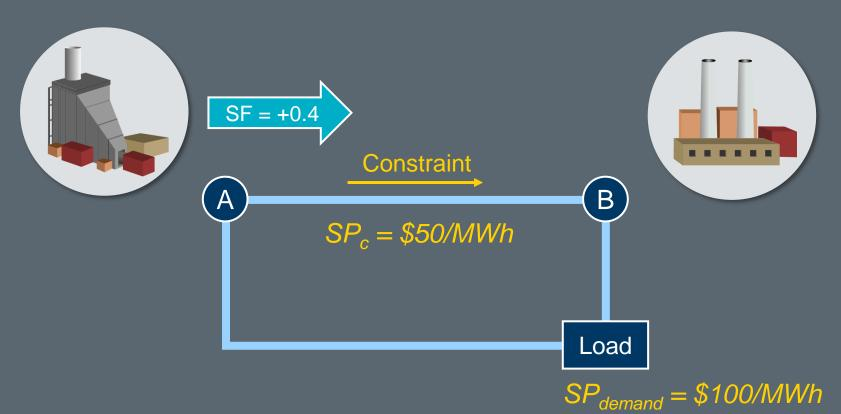
SCED will violate constraint whose cap is reached

Type of Constraint	Transmission Voltage	SP _c Cap (\$/MWh)
Base Case	N/A	5251
	Voltage < 100kV	2800
N-1 Constraint	$100kV \le Voltage \le 200kV$	3500
	200kV < Voltage	4500

Impact to LMPs depends on Shift Factors



 $LMP_A = ?$

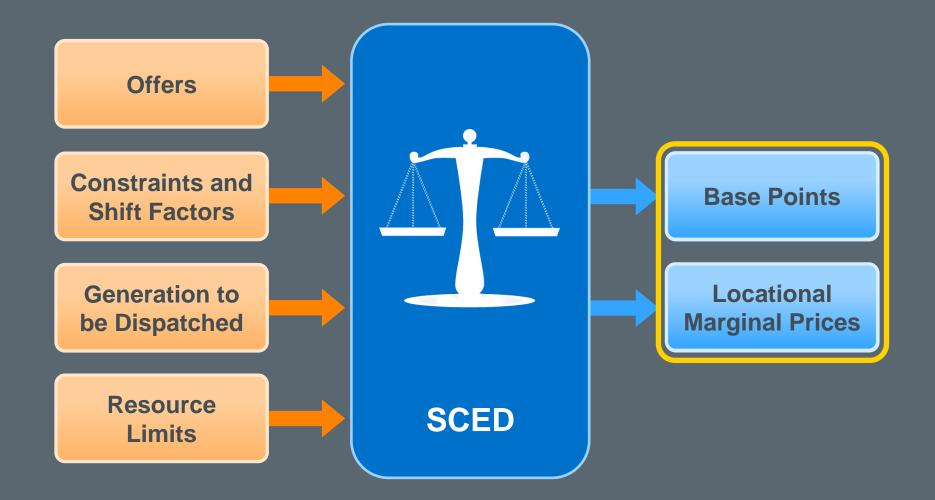




ercot 🦻

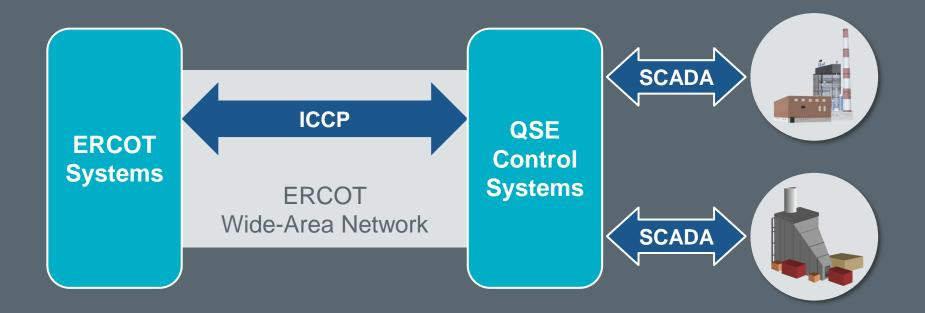
ercot \$

Economically optimized subject to constraints



ercot \$

Resource-specific Base Points sent to QSEs



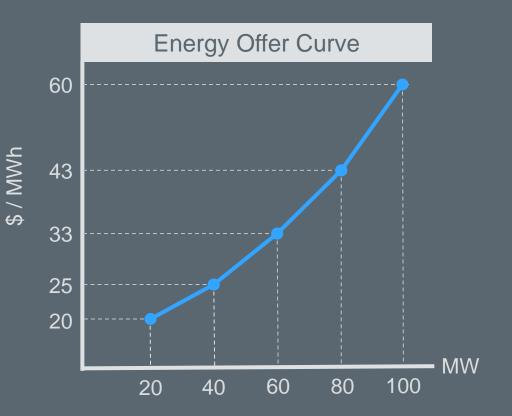


A Generation Resource is available for SCED dispatch

SCED runs at 1100 and dispatches the Resource to 80MW @\$43.

SCED runs at 1105 and dispatches Resource to 55MW @ -\$1000

What is happening?



ercot \$

Resource Reserve Deployment in Real-Time





2

Load Frequency Control & Primary Frequency Response





Ancillary Service Deployment Methodologies

What's the difference?





Load Frequency Control

- Maintains system frequency, by
- Increasing/decreasing real power output,
- Without cost optimization




Primary Frequency Response

- Stabilizes system frequency, by
- Increasing/decreasing real power output,
- Without cost optimization

Governor in Service Requirements

The following units must have Governor systems:

- Generation Resources
- Settlement Only Transmission Generators
- Settlement Only Transmission Self-Generators
- Controllable Load Resources



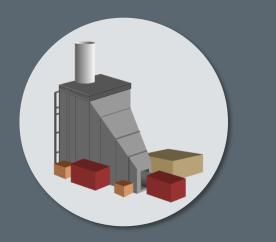


erco

Governors must respond to changes in system frequency

... after a point

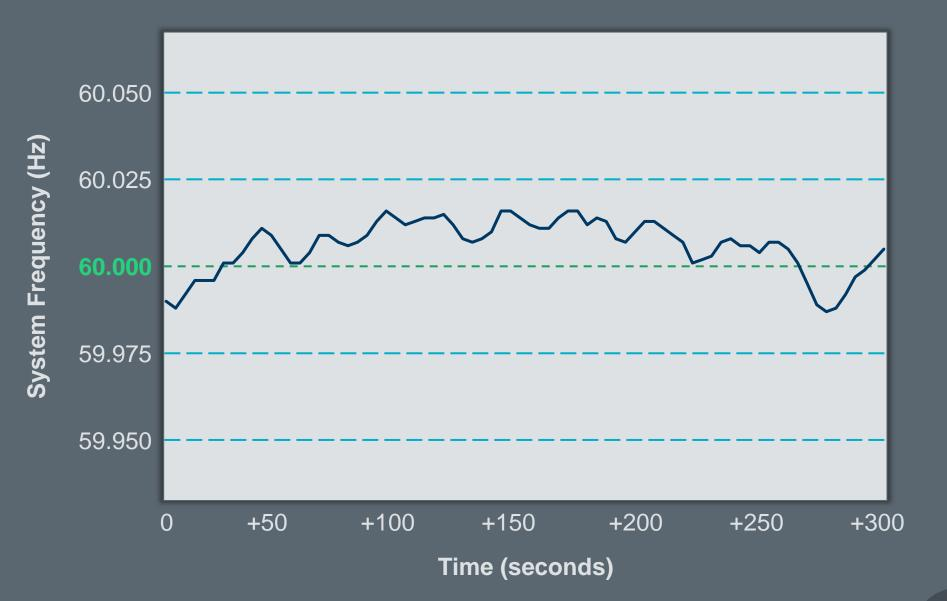






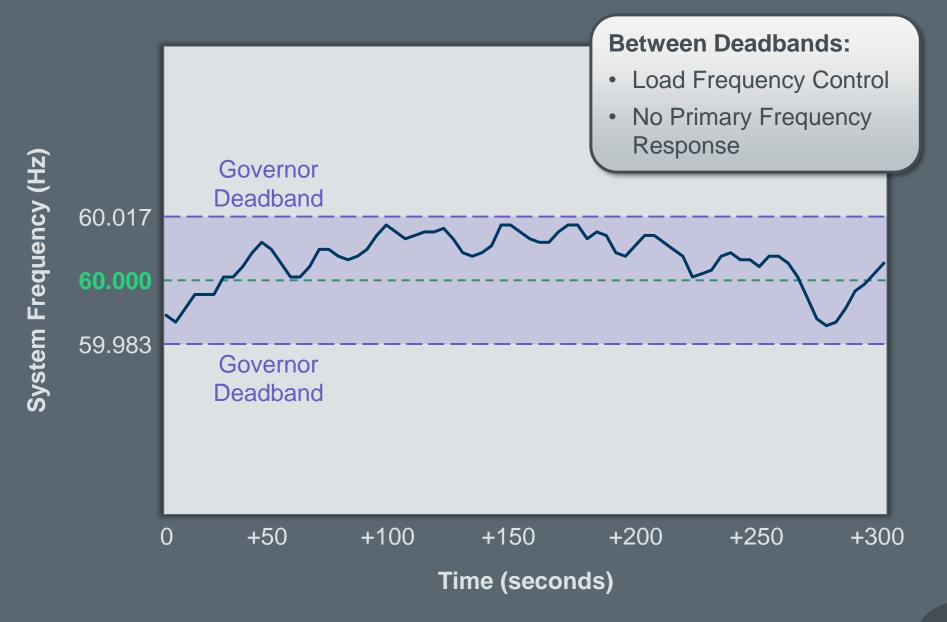




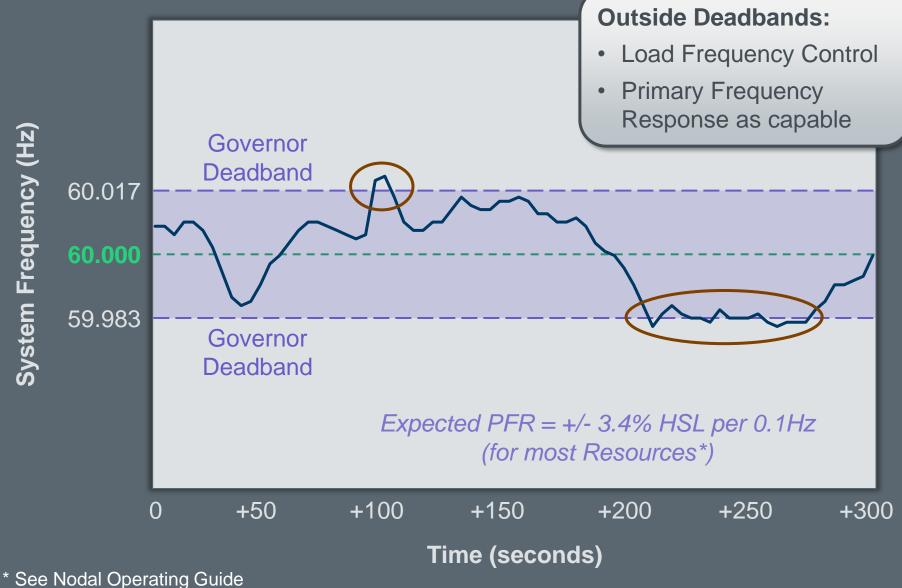


ercot \$

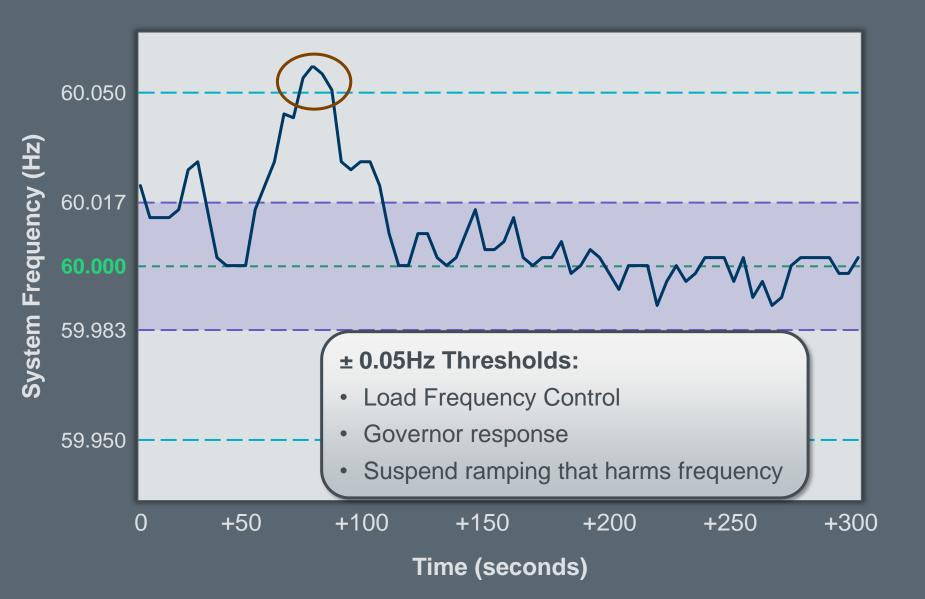




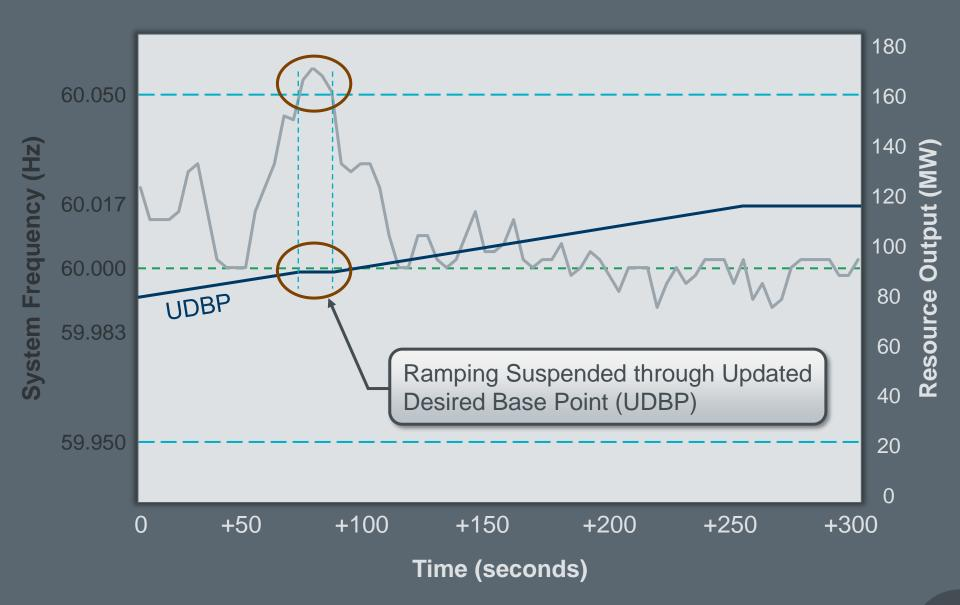




Sections 2 and 8 for more details



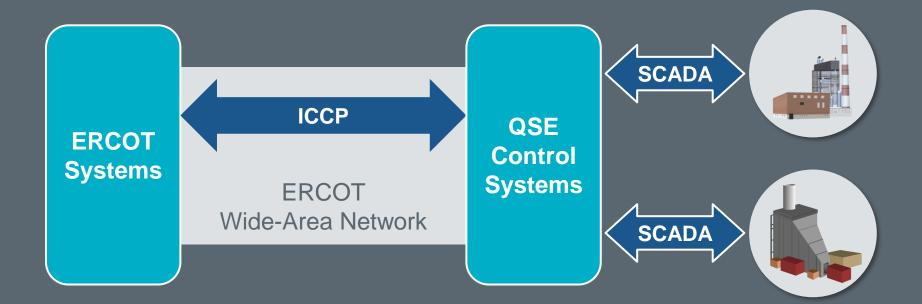
ercot \$



ercot \$

UDBPs sent to QSEs every 4 seconds

- Expected MW output
- Does not include Regulation







2

Load Frequency Control & Primary Frequency Response

Ancillary Service Limits



Ancillary Service Deployment Methodologies



Limits enforced in Real-Time:

Generation Resources	Responsive Reserve (RRSPF subtype)	≤ RRSPF% of HSL (20% or Proven)
	Responsive Reserve (RRSFF subtype)	≤ 15-minute capacity
	ERCOT Contingency Reserve Service (ECRS)	≤ 10 * Emergency Ramp Rate
Hydro as Synchronous Condenser	Responsive Reserve ≤ 2	0 second capability
All Resources	LSL + Non-Spin + ECRS ·	+ Responsive + Reg-Up \leq HSL

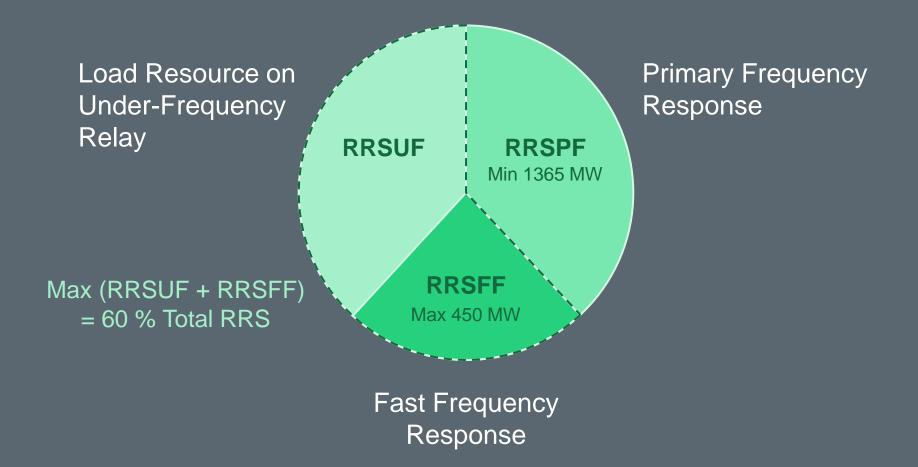


Fast Responding Regulation Service

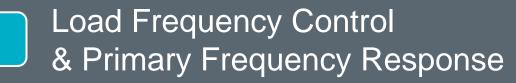
Fast Responding Regulation Up	System total capped at 65 MW
Fast Responding Regulation Down	System total capped at 35 MW



Responsive Reserve Service Subtypes







2 Ancillary Service Limits



1

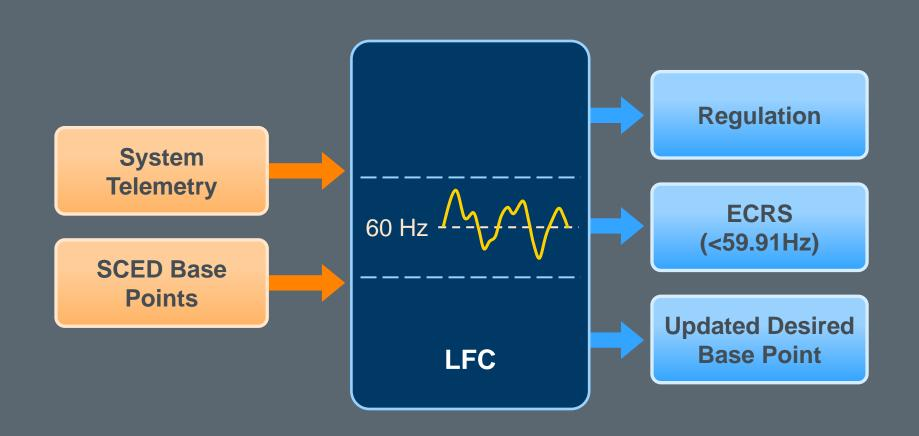
Ancillary Service Deployment Methodologies



Methodology Varies by Service

AS Type	Deployment Methodology
Regulation Service	Load Frequency Control
Responsive Reserve Service (RRS)	Frequency Trigger
ERCOT Contingency Reserve Service (ECRS)	Operator Dispatch Instruction Load Frequency Control
Non-Spinning Reserve Service (NSRS)	Operator Dispatch Instruction Standing Deployment

Load Frequency Control



Runs every 4 seconds!

ercot \$



Regulation Service



Proportional by QSE Share

- Not Resource-specific
- No price consideration

Must be able to ramp through reserved capacity in 5 minutes



Calculates MWs needed to correct system frequency

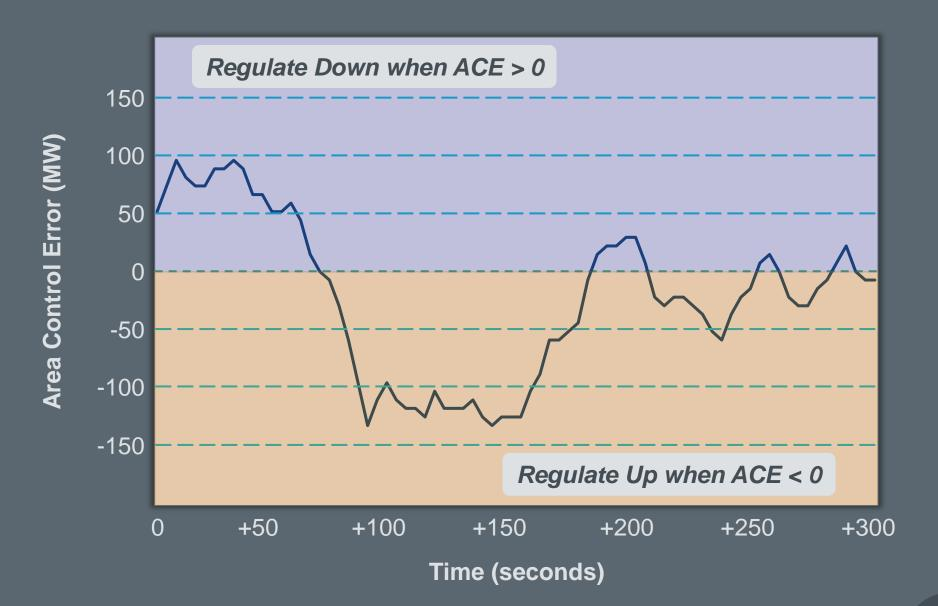
The Equation

ERCOT ACE = $-10\beta (F_s - F_A)$

Adjusted for difference between Resources' UDBP and actual MW output

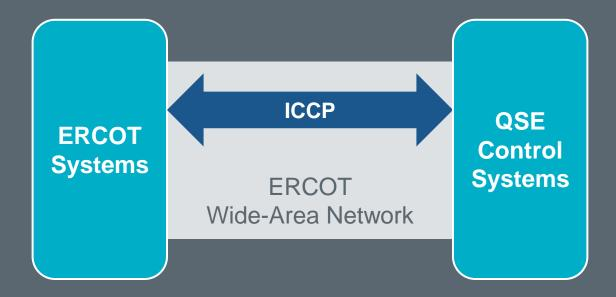
Legend			
Fs	Scheduled Frequency		
F _A	Actual Frequency		
ß	System Frequency Bias (MW Change per 0.1Hz)		

Area Control Error (ACE)



ercot \$

Regulation Service Communications



ERCOT to QSEs:

- Regulation MW
- Fast Responding Regulation MW

QSEs to ERCOT:

- AS Resource Responsibility
- Participation Factors
- Raise/Lower Block Status

Two modes of deployment



By ERCOT ICCP Control Signal

- ERCOT determines MW
- Resource deploys in 60 cycles

By Frequency Trigger

- Auto deploys at +/- 0.09Hz
- Must deliver 100% in 60 cycles

ERCOT recalls when system frequency recovers

ercot

Responsive Reserve is frequency responsive



RRSPF – Primary Frequency Response

- Automatic Response at 59.983 Hz
- May be deployed manually

RRSFF – Fast Frequency Response

- Auto-deployed at 59.85 Hz
- Responds within 15 Cycles
- Sustain 15 min / Restore 15 min

RRSUF – Load Resource on UFR

- Auto-deployed at 59.70 Hz
- Trips within 30 cycles

erco



ERCOT Contingency Reserve Service

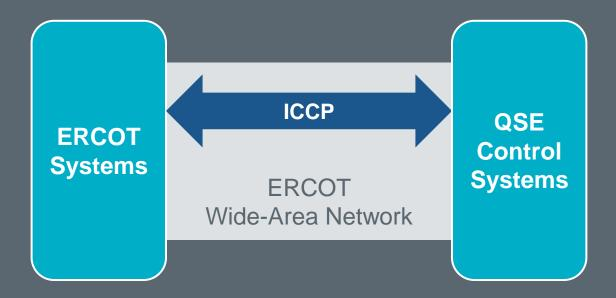


May be deployed manually or by Load Frequency Control

- Releases reserves to SCED
- Process varies by Resource Type

Must be able to ramp through reserved capacity in 10 minutes

ECRS Communications



ERCOT to QSEs:


- ECRS MW
- Resource Base Point MW

QSEs to ERCOT:

- AS Resource Responsibility
- AS Schedule

Releases reserves to SCED

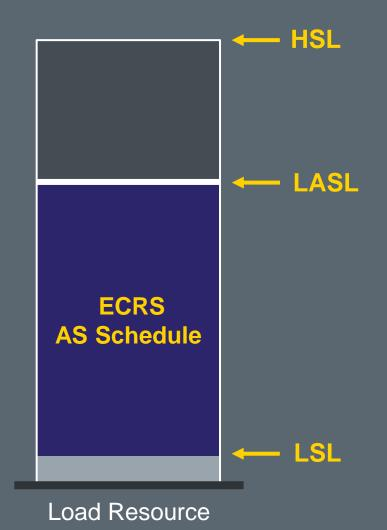
- 1. ERCOT deploys ECRS
- 2. QSE reduces AS Schedule within 1 minute
- 3. ERCOT runs SCED
- 4. SCED calculates new Base Point and price



Generation Resource

Releases reserves to system

- 1. ERCOT deploys ECRS
- 2. QSE reduces AS Schedule within 1 minute
- 3. SCED calculates new CLR Base Point and Price
- *4. Non-CLR drops load within 10 minutes*



ercot 🖓

Name that Frequency!

60.090	
60.050	
60.017	
60.000	
59.983	
59.950	
59.910	
59.850	
59.700	



Non-Spinning Reserve Service



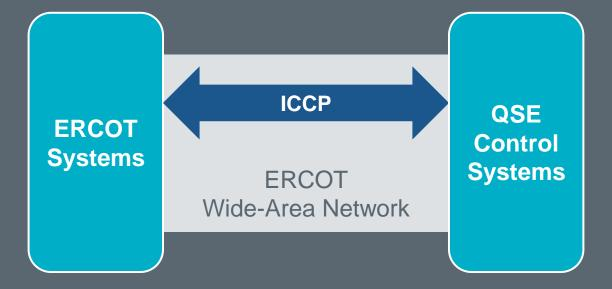
Resource-specific deployment

- Releases additional reserves to SCED
- Methodology varies by Resource type

Must be able to ramp through reserved capacity in 30 minutes

Non-Spinning Reserve Service Communications





ERCOT to QSEs:

- Non-Spin Deployment
- Resource Base Point MW

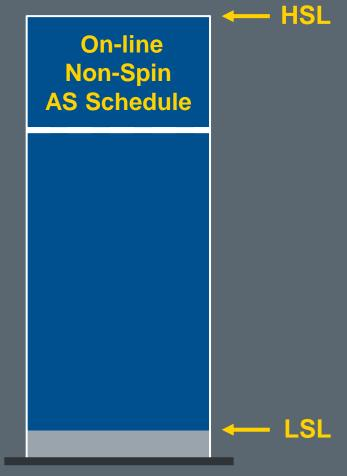
QSEs to ERCOT:

- AS Resource Responsibility
- AS Schedule

ercot 🖓

Releases reserves to SCED

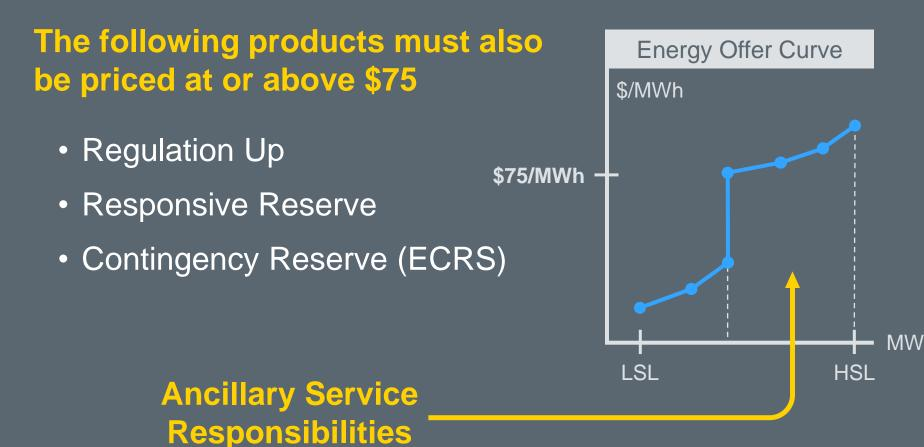
- 1. QSE self-deploys at beginning of Operating Hour
- 2. Released capacity priced at or above \$75/MWh
- 3. SCED will utilize if economic



Generation Resource



When combined with other Ancillary Services



ercot \$

Releases reserves to SCED

- 1. ERCOT Deploys Non-Spin from this Resource
- 2. QSE releases Capacity within 20 minutes
- 3. SCED dispatches according to economics

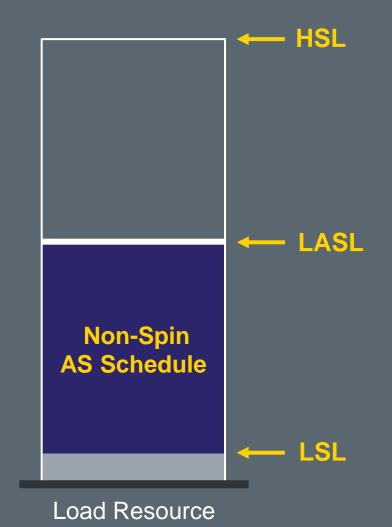


Generation Resource

ercot \$

Releases reserves to system

- 1. ERCOT deploys Non-Spin
- 2. QSE releases Capacity within 1 minute
- 3. SCED dispatches CLR according to economics
- *4. Non-CLR drops load within 30 minutes*



Resources and their Financial Impacts







1

Real-Time Resource Settlement



Payment for awarded Energy Offer

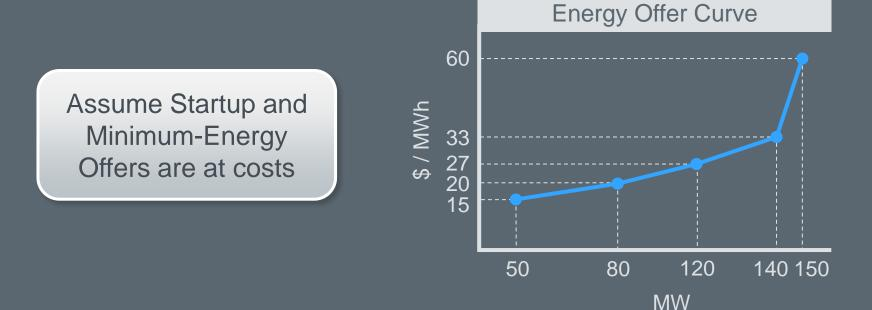
Payment for awarded Ancillary Service Offer

= (-1) * Awarded MWs * MCPC



Generation Resource BIGGEN1 is offered in DAM

- Startup Offer: \$3000
- Minimum-Energy Offer: \$30/MWh, LSL = 50 MW
- ECRS Offer: 10MW @ \$10/MW



ercot \$

Generation Resource BIGGEN1 is awarded for 4 hours

- Energy Award: 80MW @ \$20
- ECRS Award: 10MW @ \$10

Total Revenue = \$6800

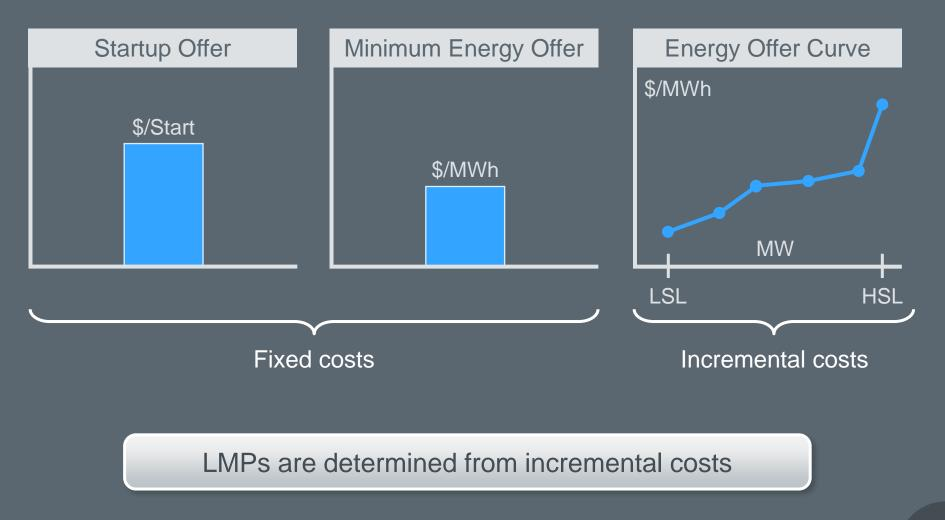
Hour 1Does that cover
their costs?Hour 2Hour 3Hour 4

	Energy Revenue	AS Revenue
Hour 1	\$1600	\$100
Hour 2	\$1600	\$100
Hour 3	\$1600	\$100
Hour 4	\$1600	\$100
Total	\$6400	\$400

ercot \$



What Happened?



\$





Incremental Energy Costs

Minimum Energy Costs

Startup Costs

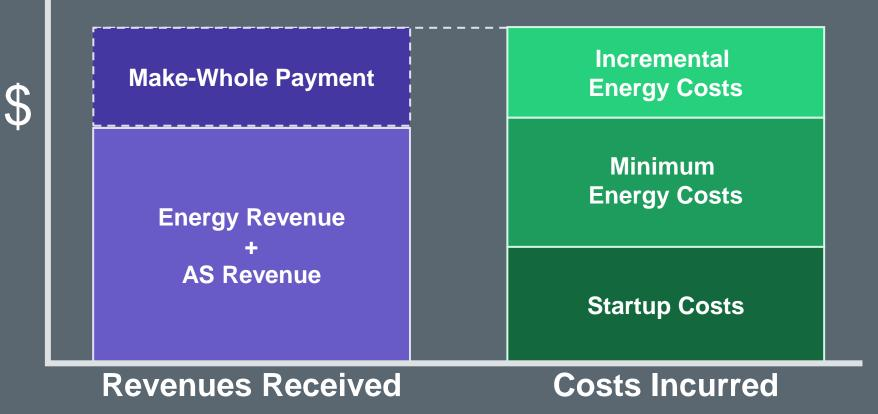
Revenues Received

Energy Revenue

AS Revenue

Costs Incurred

Resource must run to be eligible



79

ercot \$

ercot₽

Make-Whole costs are capped

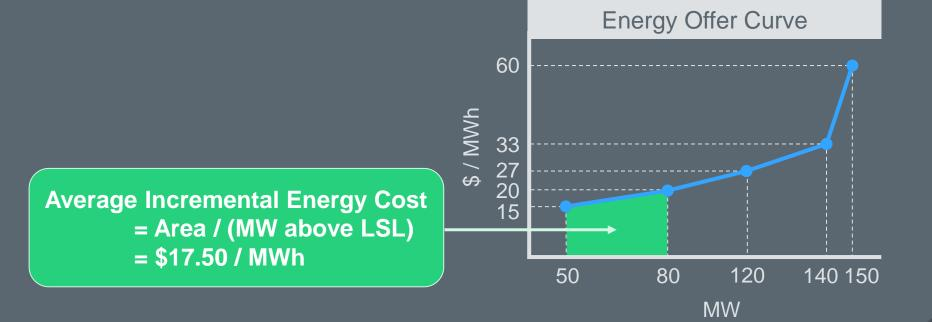
- Generic Costs from Protocols
- Approved Verifiable Costs for Start-up and Minimum Energy



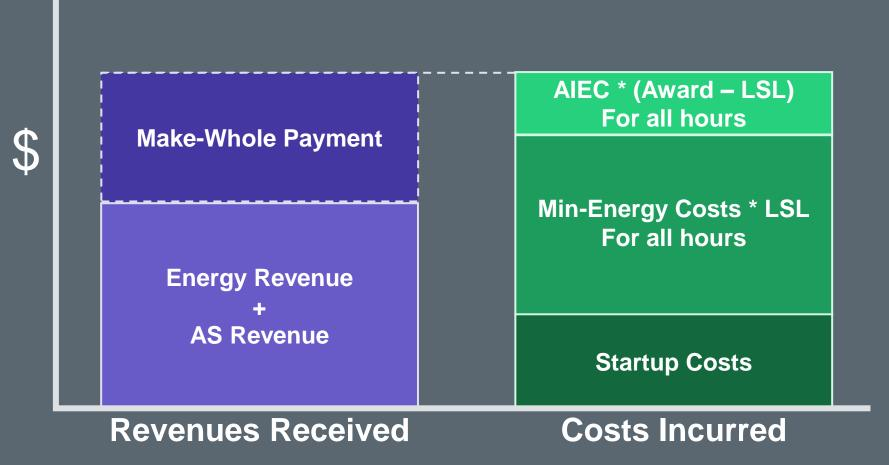
ercot₽

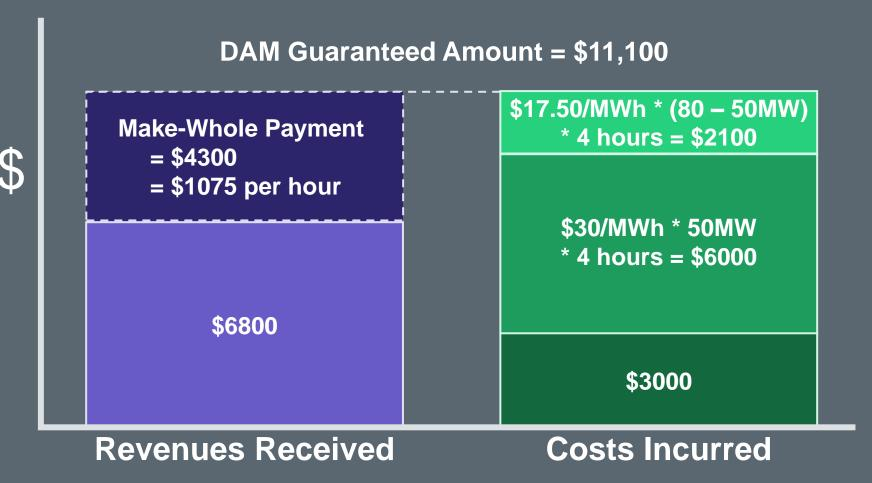
Generation Resource BIGGEN1 is awarded for 4 hours

- Startup Cost: \$3000
- Minimum-Energy Cost: \$30/MWh @ 50 MW LSL









ercot 💝

Generation Resource BIGGEN1 is awarded for 4 hours

- Energy Award: 80MW @ \$20
- ECRS Award: 10MW @ \$10

	Energy Revenue	AS Revenue	Make-Whole Revenue	Total
Hour 1	\$1600	\$100	\$1075	\$2775
Hour 2	\$1600	\$100	\$1075	\$2775
Hour 3	\$1600	\$100	\$1075	\$2775
Hour 4	\$1600	\$100	\$1075	\$2775
Total	\$6400	\$400	\$4300	\$11,100

ercot \$

1

2

3

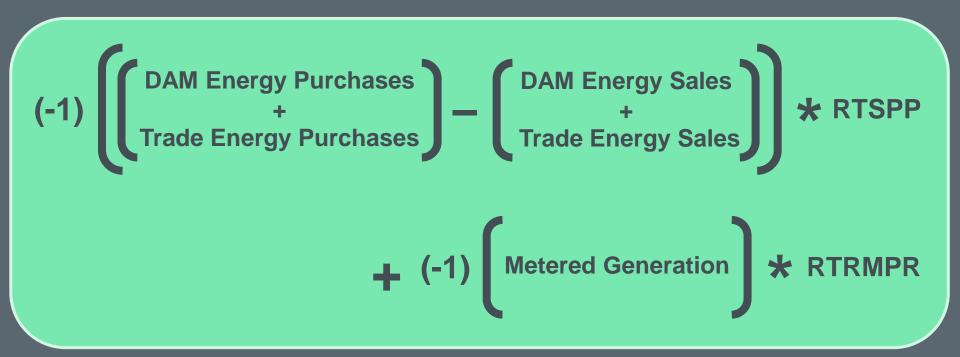


Real-Time Resource Settlement

Settlement of RUC-Committed Resources

ercot \$

Real-Time Energy Imbalance





ercot \$

RTSPP = Real-Time Settlement Point Price




RTSPP = RTRSVPOR + RTRDP + Time-Weighted Average (LMPs)

RTRSVPOR	Real-Time Reserve Price for On-Line Reserves
RTRDP	Real-Time On-Line Reliability Deployment Price

ercot \$

RTRMPR = Real-Time Resource Meter Price





RTRMRP = RTRSVPOR + RTRDP + (Base-Point * Time)-Weighted Average (LMPs)

RTRSVPOR	Real-Time Reserve Price for On-Line Reserves
RTRDP	Real-Time On-Line Reliability Deployment Price

Real-Time Energy Settlement Scenario 1

ercot₽

Generation Resource BIGGEN1 was awarded in DAM and runs in Real-Time

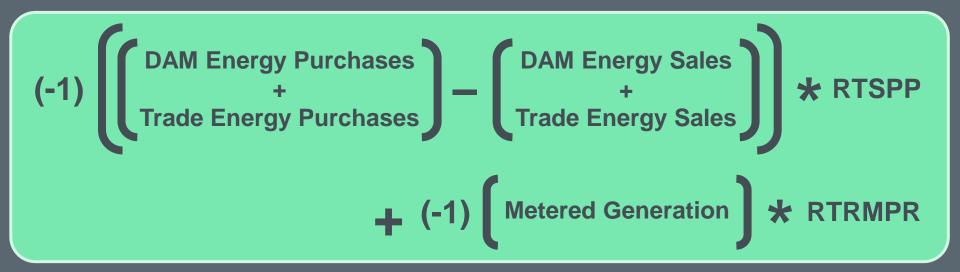
- Awarded 80MW each hour for Hours 1 4
- On-line and dispatched in Real-Time during Hours 1 4

Hour 1	RTRMPR	RTSPP	MWh		E	nergy Of	fer Curv	ve
0015	19	18	18	60				
0030	20	20	20	Ч М 33				
0045	22	21	22	27				
0100	23	22	24	20 15				
		Total	84		50	80	120	140 150

MW

ercot₽

Real-Time Energy Imbalance for Interval 0015:



Which simplifies and re-arranges to . . .



Real-Time Energy Imbalance for Interval 0015:



$$(-1) * (18 \text{ MWh} * $19/\text{MWh} - ? * $18/\text{MWh}) = ?$$

Real-Time Energy Imbalance for Interval 0045:



$$(-1) * (22 \text{ MWh} * $22/\text{MWh} - ? * $21/\text{MWh}) = ?$$



Real-Time Revenues across all hours

- On-line and dispatched in Real-Time during Hours 1 4
- Assume ECRS was never deployed

Is that all the revenue for BIGGEN1?

	Real-Time Revenue
Hour 1	\$158
Hour 2	\$200
Hour 3	\$225
Hour 4	\$250
Total	\$833



BIGGEN1 was also awarded Energy and Responsive Reserve in DAM

- Energy Award: 80MW @ \$20 for Hours 1 4
- ECRS Award: 10MW @ \$10 for Hours 1 4
- Make-Whole payment of \$1075 per hour

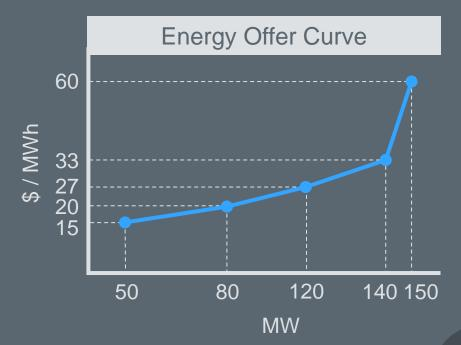
	Real-Time Revenue	DAM Revenue	Total
Hour 1	\$158	\$2775	\$2993
Hour 2	\$200	\$2775	\$2975
Hour 3	\$225	\$2775	\$3000
Hour 4	\$250	\$2775	\$3025
Total	\$833	\$11,100	\$11,993

Real-Time Energy Settlement Scenario 2



QSE schedules trades on BIGGEN1 and runs in Real-Time

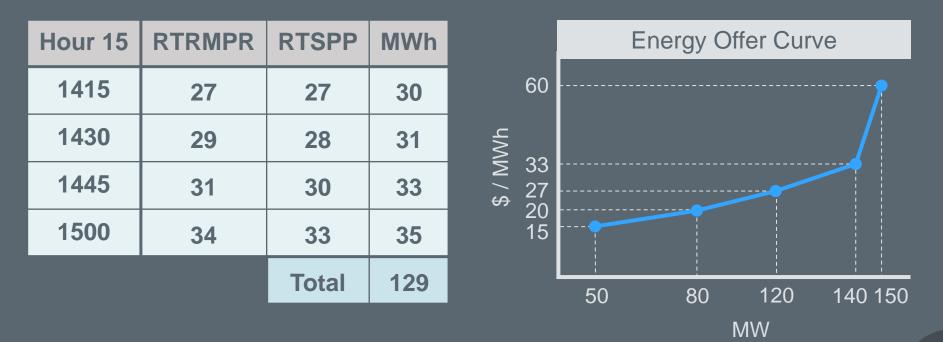
- Startup Cost: \$3000
- Minimum-Energy Cost: \$30/MWh,
- LSL = 50 MW



ercot 💝

QSE schedules trades on BIGGEN1 and runs in Real-Time

- 100MW in trades at BIGGEN Resource Node for Hours 15-18
- QSE starts BIGGEN1 for Hour 15 and runs through Hour 18



Real-Time Energy Imbalance for Interval 1415:



$$(-1) * \left(30 \text{ MWh} * \$27/\text{MWh} - ? * \$27/\text{MWh} \right) = ?$$



Real-Time Revenues across all hours

- 100MW in trades at BIGGEN Resource Node for Hours 15-18
- QSE starts BIGGEN1 for Hour 15 and runs through Hour 18

Is this Real-Time Revenue sufficient for BIGGEN1?

	Real-Time Revenue
Hour 14	\$300
Hour 15	\$972
Hour 16	\$1122
Hour 17	\$1275
Hour 18	\$802
Hour 19	\$406
Total	\$ 4877







3

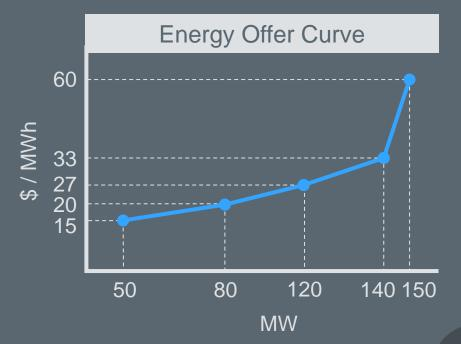
1

Real-Time Resource Settlement

Settlement of RUC-Committed Resources

Generation Resource BIGGEN1 is committed by RUC

- Startup Cost: \$3000
- Minimum-Energy Cost: \$30/MWh
- LSL = 50 MW

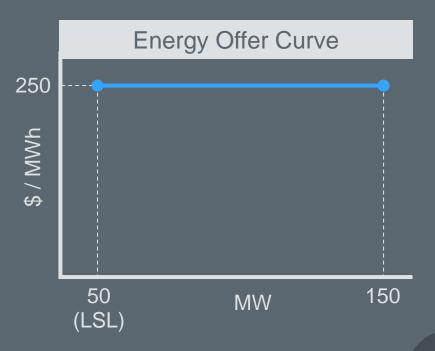


ercot 💝

Generation Resource BIGGEN1 is committed by RUC

- Committed for Hours 7-10
- QSE starts Resource and ramps to LSL by 0600

Hour 7	RTRMPR	RTSPP	MWh
0615	20	20	12.5
0630	20	20	12.5
0645	20	20	12.5
0700	20	20	12.5
		Total	50



ercot \$

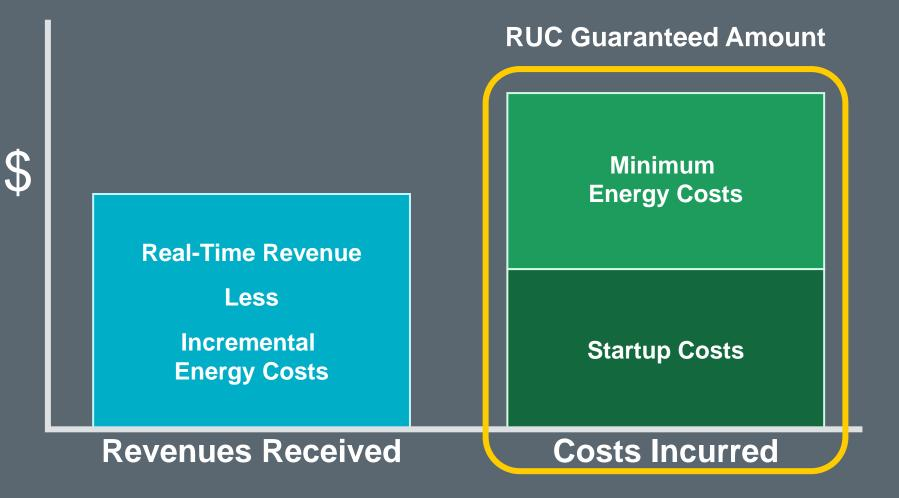
Real-Time Energy Imbalance for Interval 0615:



$$(-1) * (12.5 \text{ MWh} * $20/\text{MWh} - ?) = ?$$

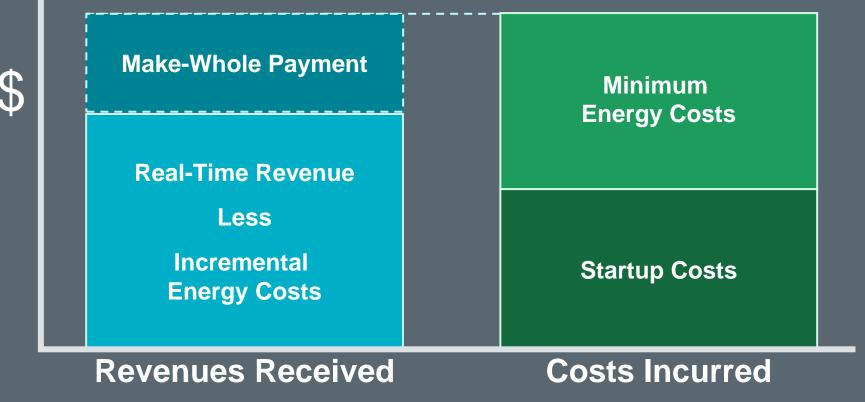
At this rate, will they recover their Startup and Minimum-Energy Costs?





ercot \$





106

Startup Cost Eligibility

One Start per contiguous block of committed hours

2

- QSE initially commits
- RUC extends commitment

RUC Guaranteed Amount will not include Startup Costs

 4
 5
 6
 7
 8
 9
 10
 11
 12
 13
 14
 15
 16
 17
 18
 19
 20
 21
 22
 23
 24

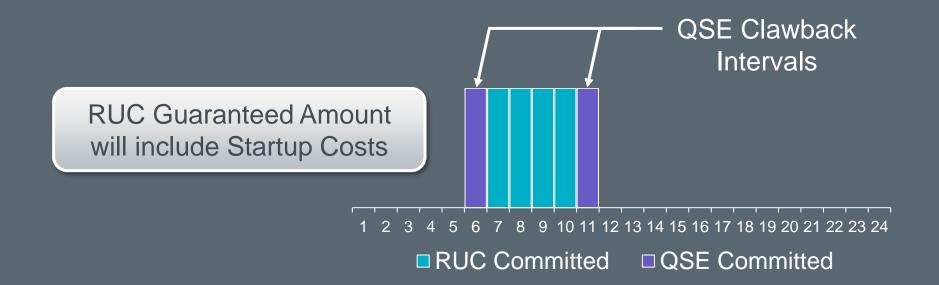
 ■
 RUC Committed
 ■
 QSE Committed

ercoi

Startup Cost Eligibility

One Start per contiguous block of committed hours

- RUC initially commits
- QSE extends commitment



ercoi

ercot ₽

Make-Whole costs are capped

- Approved Verifiable Costs, if available
- Otherwise, Generic Costs from Protocols





Real-Time Revenue divided into two types



Revenue less Incremental Costs For RUC Hours

Revenue less costs for QSE Clawback Intervals

Revenues Received

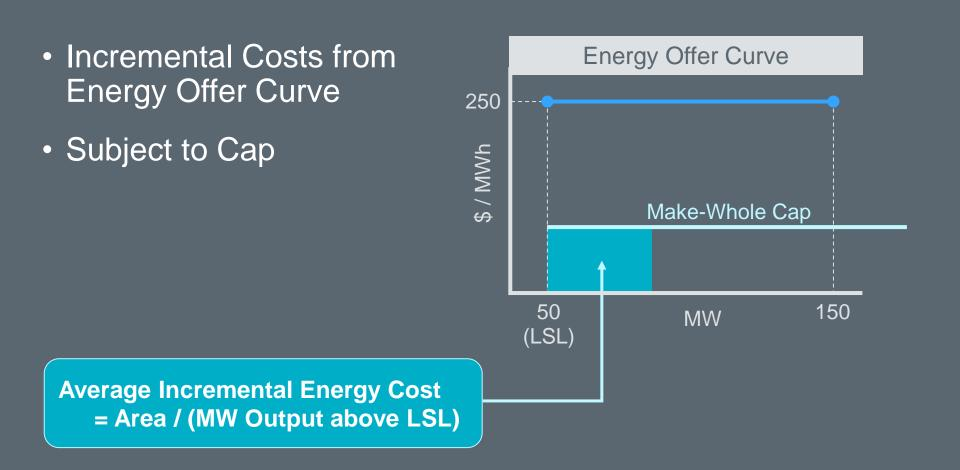
Minimum Energy Costs

Startup Costs

Costs Incurred

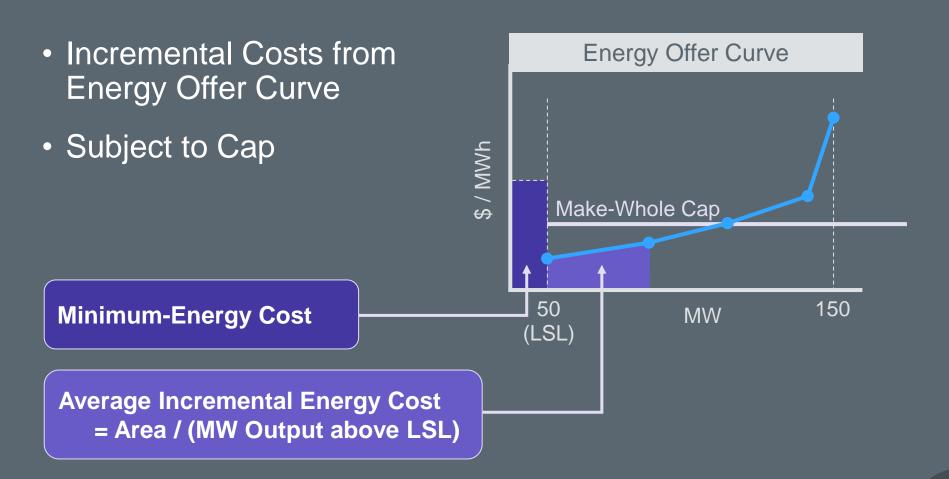


Revenue less Incremental Costs for RUC Hours





Revenue less costs for QSE Clawback Intervals



BIGGEN1 starts in Hour 6 and shuts down in Hour 11

	Revenue less Incremental Costs for RUC Hours	Revenue less Costs for QSE Clawback Intervals
Hour 6		\$0
Hour 7	\$1000	
Hour 8	\$1900	
Hour 9	\$2000	
Hour 10	\$1000	
Hour 11		\$0
Total	\$5900	\$0







Revenue less Incremental Costs For RUC Hours Min-Energy Costs * LSL For all hours

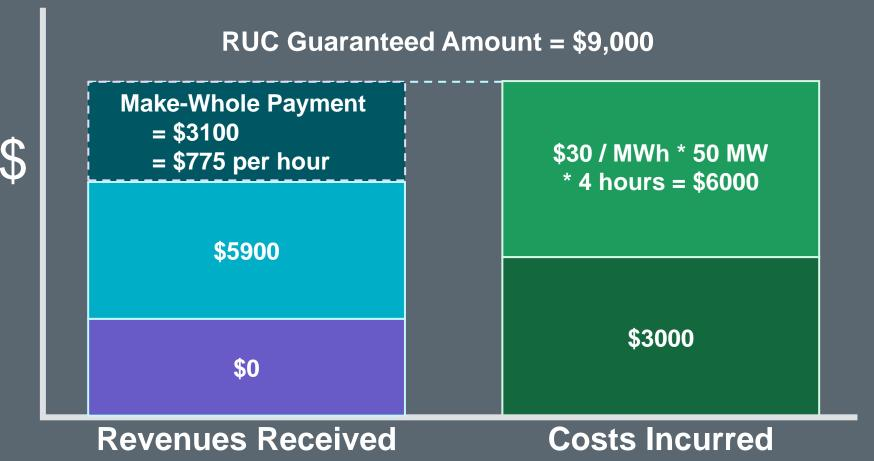
Revenue less costs for QSE Clawback Intervals

Startup Costs

Revenues Received

Costs Incurred





ercot 💝

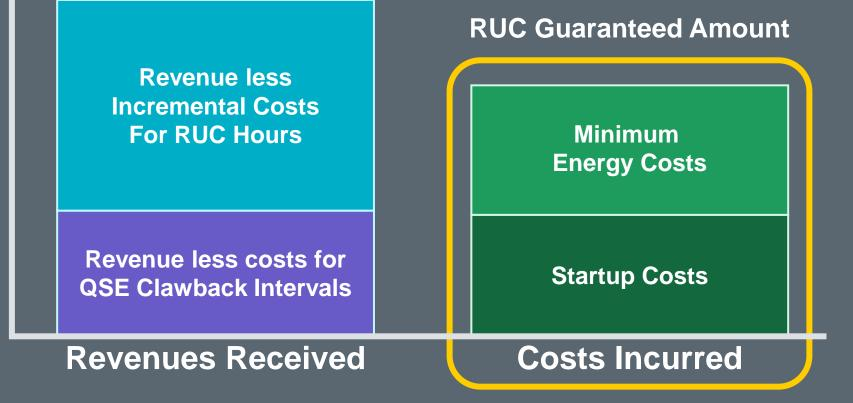
Generation Resource BIGGEN1 is committed by RUC

	Real-Time Revenue	Make-Whole Revenue	Total
Hour 6	\$500	N/A	\$500
Hour 7	\$1000	\$775	\$1775
Hour 8	\$2800	\$775	\$3575
Hour 9	\$3020	\$775	\$3795
Hour 10	\$1000	\$775	\$1775
Hour 11	\$500	N/A	\$500
Total	\$8820	\$3100	\$11,920

\$

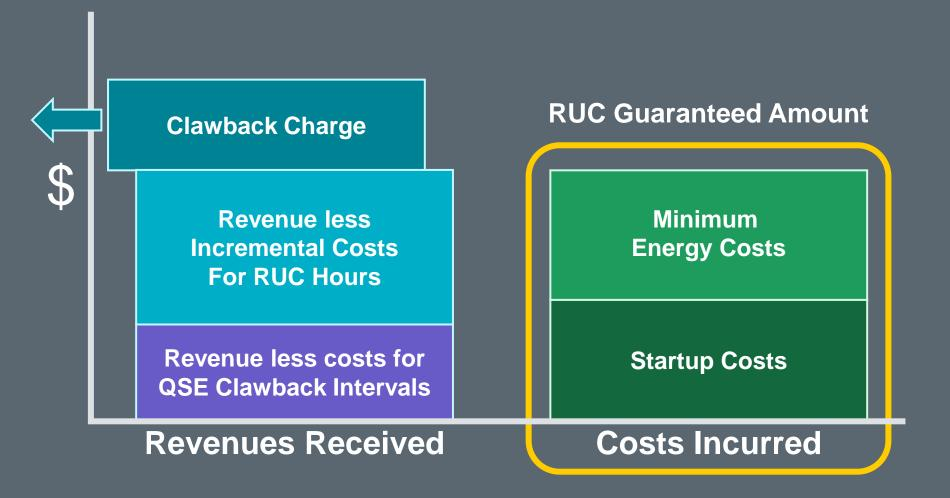


What if revenues are greater than costs?





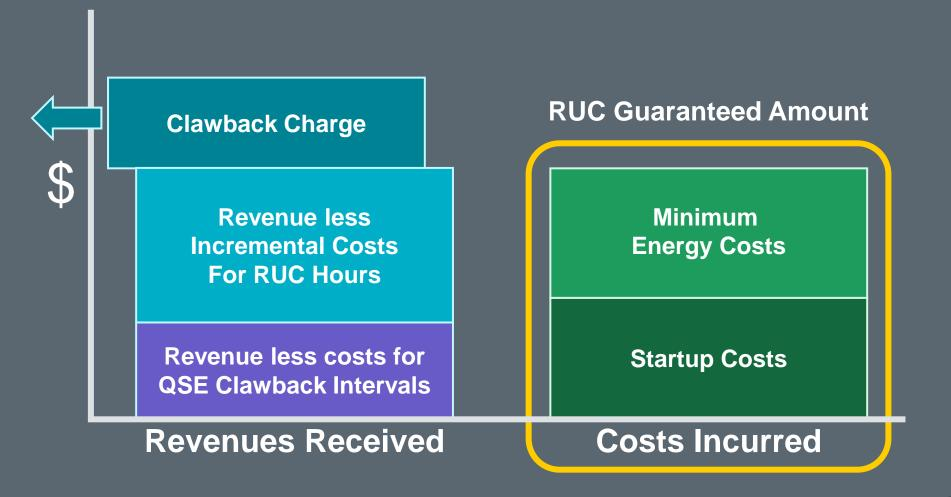
What if revenues are greater than costs?







Any way to avoid RUC Clawback Charges?



Course Wrap-Up

<i>e</i>	rc	0	t	5
		-	۳.	V

Format	Title
WBT	Resources in ERCOT
	Resource Responsibilities in ERCOT

Format	Title	Торіс
ILT	Resources and Day-Ahead Operations	Resource Constraints in the Day-Ahead Market
		Resource Commitment in the Day-Ahead Market
		Resource Commitment after the Day-Ahead Market
	Resources and Real-Time Operations	Resource Dispatch in Real-Time
		Resource Reserve Deployment in Real-Time
		Resources and their Financial Impacts



ERCOT Client Services <u>Clientservices@ercot.com</u>

ERCOT Mailing Lists http://lists.ercot.com/

ERCOT Nodal Market Protocols http://www.ercot.com/mktrules/nprotocols/

ERCOT Training http://www.ercot.com/services/training/

Market Education Contact Training@ercot.com



Scan this QR code to take the course survey! <u>https://www.surveymonkey.com/r/ERCOTILT</u>



123